

·Full protection aluminum housing

·Easy installation

·Cooling by free air convection

·Compatible with Forward & Reverse phase, Triac, ELV Dimmers

·Strong compatibility, flicker-free dimming

·Suitable for LED lighting and moving sign applications and others

·Compliance to worldwide safety regulations for lighting





Specification

Part Number		PS-12LPS120-DIM	PS-24LPS120-DIM	PS-36LPS120-DIM	PS-48LPS120-DIM	
Certificates		ETL、CETL、FCC	ETL、CETL、FCC	ETL、CETL、FCC	ETL、FCC	
Output	DC Voltage	12V	24V	36V	48V	
	Voltage Tolerance	±0.5V				
	Rated current	10A	5A	3.3A	2.5A	
	Rated power	120W				
Input	Voltage Range	100~130VAC				
	Frequency Range	50∼60HZ				
	Power Factor (Typ.)	PF≥0.65				
	Efficiency (Typ.)	83%	84%	85%	85%	
	AC Current (Typ.)	2A	2A	2A	2A	
	Leakage current	< 0.70mA/110VAC				
Protection	Short Circuit	Hiccup mode, recovers automatically after fault condition is removed				
	Over Current	≤1.4*I out				
	Over Loading	≤120%				
	Over temperature	100℃±10℃ (The output voltage will turn off when the temperature is higher				
		then100℃±10℃, after the temperature drop off ,it will recovery) automatic				
Environment	Working TEMP.	-40∼+60℃				
	Working Humidity	20∼90%RH, non-condensing				
	Storage TEMP. Humidity	-40∼+80℃,10∼95%RH				
	TEMP .coefficient	±0.03%/°C (0~50°C)				
	Vibration	$10{\sim}500\text{Hz}$, 2G 10min./1 cycle,period for 60min. each along X,Y,Z axes				
Safety& EMC	Safety standards	UL1012				
	Withstand voltage	I/P-O/P:1500KVAC				
	Isolation resistance	I/P-O/P: 100MΩ/500VDC/25℃/70%RH				
	EMC EMISSION	FCC Part 15 B				
	Net. Weight	1.1Kg				
Others	Size	230*70*46mm(L*W*	H)	380*77*57mm(L*W	57mm(L*W*H)	
	packing	324*279*176mm 10	PCS/CTN			

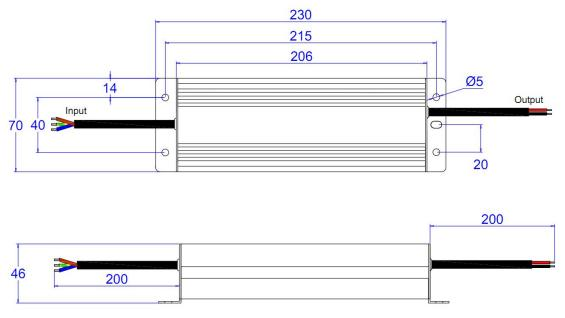


1. All parameters if NOT specially mentioned are measured at 110VAC input, rated load and 25°C of ambient temperature.

2. To extend the driver's using life, please reduce the loading at lower input voltage.

3. Loading should be 5-100%.

■120W Phase/Triac Dimmable driver Mechanical Specification

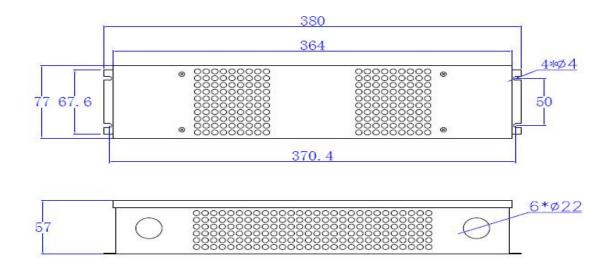


Input black(L) and white(N) wires to be connected to AC input, Green wire to be connected ground; output red and black wires to be connected to led lighting.

■ Real picture & Mechanical Specification of 120W Phase/Triac Dimmable Driver with junction box







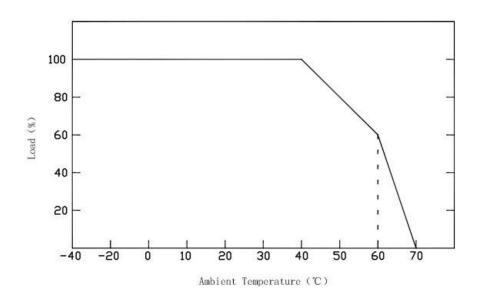
■Dimming Operation

- **Output constant current level can be adjusted through input terminal of the AC phase line(L) by connection a phase/triac dimmer.
- *Forward phase and Reverse phase, ELV, Triac Dimmers

■Warning

- %Prevent to reverse polarity; Output polarity: RED "+"; BLACK "-"
- *Risk of Electric Shock. When used outdoors, install only on a circuit protected by a Class A GFCI;
- *Risk of Fire. Installation involves special wiring methods to run wiring through a building structure. Consult a qualified electrician;
- *Risk of Electric Shock. Mount the unit at a height greater than 1 foot from the ground surface.

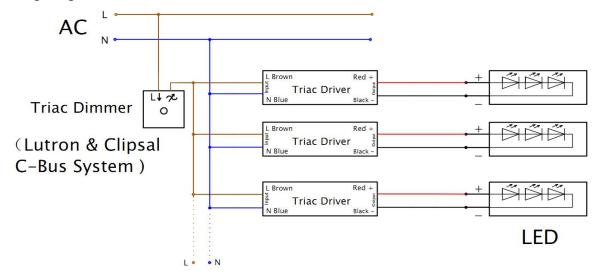
■Derating Curve

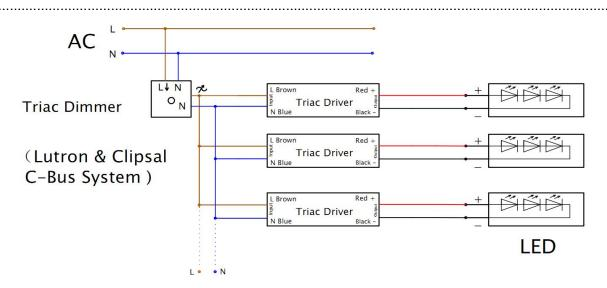


*To extend their life, please refer to the Derating Curve and derate according to the temperature.



■ Connecting Diagram





LUTRON

Triac Dimmer

L Brown
N Blue

Red +
N Blue

Triac Driver
N Blue

Red +
N Blue

Triac Driver
N Blue

L Brown
Red +
N Blue
Red +
N Blu