



# **Product Specifications**



## **Summarization**

RF controller adopts the advanced micro control unit, it is used for controlling a variety of lamp whose source of light is LED. For instance, point source of light, flexible light strip, wall washer lamp, glass curtain wall light and so on; At the same time, it has many advantages such as convenient to connect, simplicity to use and others. According to actual need of customers, it can carry out jumpy changing, gradual changing, stroboflash and other effects of change.

## **Technical parameters**

• Working temperature: -20-60 ℃

Supply voltage: DC5V, 12V-24V <optional> (for orders specify voltage)

• Output: 3 channels

Transmission/receiving frequency: 433MHz
Controller dimension: L128 X W64 X H24 mm
Remote control dimension: L85 X W52 X H7 mm

• Packing size: L145 X W95 X H50mm

Net weight: 165gGross weight: 205g



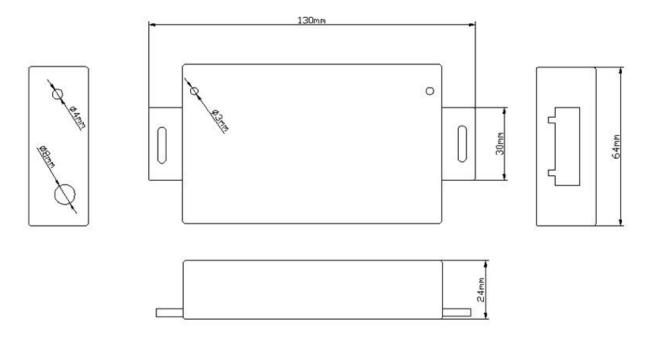


• Static power consumption: <1 W

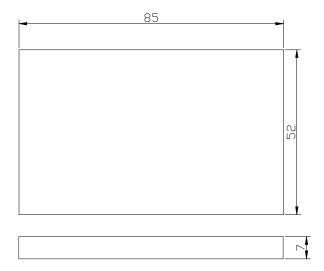
• Output current: <4 A (each channel)

• Output power: 5 V: <60W, 12V: <144W, 24V: <288W

## **Controller External Dimension:**



## **Remote Control External Dimension:**





## **Interface Specifications**

Power input interface ( the first way ):




Adopt conventional DC power Transposon as power input interface, and equip with plug-DC

Power input interface (the second way):



Adopt male and female connector with screw.

## Load output interface:



Adopt male and female connector with screw.





## **Direction for use**

- 1. Connect the load wire at first, following by the power wire; Please ensure short circuit can not occur between connecting wire before you turn on the power;
- 2. Standard change functions are as follows:

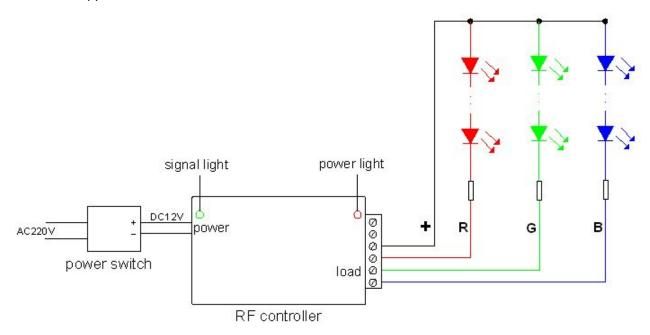
Button	Button description	remarks
(1)	ON/OFF	you could turn on or turn off the output of controller
	Play/Stop	Play or stop led changing, easy to observe led static effect
	Brightness increase	the brightness series will add once you press it
<b>②</b>	Brightness decrease	The brightness series will reduce once you press it
RED	Static red	Brightness is adjustable,Speed is unadjustable.
GREEN	Static Green	
BLUE	Static Blue	
WHITE	Static white	
ORANGE	Static Orange	
YELLOW	Static Yellow	
CYAN	Static cyan	
PURPLE	Static Pink	
AUTO	Automation	Moving all the modles automationly
JUMP3	3 Color step change	Speed and brightness are adjustable
FADE3	3 Color fade change	Speed is adjustable, brightness is unadjustable
SPEED+	Speed increase	The speed will add once when you press it.
FLASH	Seven colors flash frequency	Speed and brightness are adjustable
JUMP7	7 Color step change	
FADE7	7 Color fade change	Speed is adjustable, brightness is unadjustable
SPEED-	Speed decrease	The speed series will reduce once when you press it

Specification of coding wireless remote control: When power on, close to the controller, at the same time press the ON/OFF key of remote control, long press this key in 3s to match code. The load light will flicker after match code success.



## **Typical Applications**

Applications one:



## Applications two:

